



# HEIGHT ADJUSTABLE SERIES

Let us move with you....









# HEIGHT ADJUSTABLE BASES

# **A**THENA

Shown with Innovations top (sold separately)

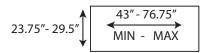


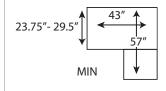
# CALYPSO

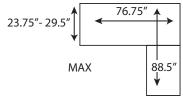
Shown with **Innovations** top (sold separately)



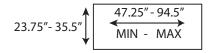
#### SKU: ATH-E1-2LEG SKU: ATH-E1-3LEG

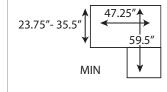


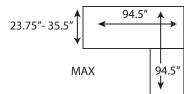




SKU: CAL-E1-2LEG SKU: CAL-E1-3LEG







- Height Range: 27.5" 45.5" (excludes top)
- Available Finish: Silver (SL) or Black (BL)
- Heavy Duty 2-stage steel frame design
- Actuator system with synchronized motor driving each leg
- Anti-collision function
- CSA/UL Certified
- ANSI/BIFMA Certified (2 leg model x 5.5-2014)
- Quick assembly design
- 4 programmable memory positions
- Compatible with most HDL laminate tops: 24x48, 30x60, 30x66, 30x72, and 24x36 or 24x42 (return only) stocked in 10 finishes (24x42 is not available in Pure White or Grey)
- Operated at 1" per second
- Whisper quiet <50dB</li>
- Max weight capacity: 2 leg base only 220 lbs (100kg)
  3 leg base only 330 lbs (150kg)
- Includes 10mm adjustable glides. Optional mobile casters available for purchase (900-CASTER-M8-HD)
- 2-year warranty on electrical components; 5-year warranty for steel components
- Compatible with modesty or desktop panels

- Height Range: 22"- 48" (excludes top)
- Available Finish: Silver (SL), Black (BL) or White (WH)
- Heavy Duty 3-stage steel frame design
- Actuator system with synchronized motor driving each leg
- Anti-collision function
- CSA/UL Certified
- BIFMA Certified
- Quick assembly (easy fold out leg/frame)
- 3 programmable memory positions including home
- Compatible with most HDL laminate tops: 24x48, 30x60, 30x66, 30x72, and 24x36 or 24 x 42 (return only) stocked in 10 finishes (24x42 is not available in Pure White or Grey)
- Operated at 1.3" per second
- Whisper quiet <50dB
- Max weight capacity: 2 leg base 265 lbs (120kg)
  3 leg base 320 lbs (145kg)
- Includes 10mm adjustable glides. Optional mobile casters available for purchase (900-CASTER-M8-HD)
- 7-year warranty on mechanical components; 15-year warranty on structural components
- Compatible with modesty or desktop panels

# HEIGHT ADJUSTABLE BASES CONT.

# RISE

Shown with included 24x48 top (rounded corners & grommets)



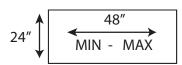
# **A**TLAS

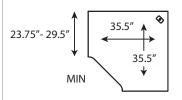
Shown with **Innovations** top (sold separately)

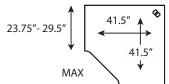


#### **SKU: RIS-E1-2LEG**

## SKU: ATL-E1-1LEG







- Height Range: 28.8" 48" (includes top)
- Available Finish: White (WH)
- Sturdy 2-stage steel frame design
- Actuator system with single motor driving both legs
- Anti-collision function
- CSA/UL Certified
- ANSI/BIFMA Certified
- Quick assembly design
- 4 programmable memory positions
- Comes with a predrilled white 24x48 top featuring rounded corners, a slide-out drawer, and two round grommets (one in each of the rear corners).
- Operated at 1" per second
- Whisper quiet <50dB</li>
- Max weight capacity: 2 leg base only 176 lbs (80kg)
- Includes 10mm adjustable glides. Optional mobile casters available for purchase (900-CASTER-M8-HD)
- 2-year warranty on electrical and mechanical components
- Compatible with modesty or desktop panels

- **Height Range:** 23.5"- 49" (excludes top)
- Available Finish: Silver (SL)
- Sturdy 3-stage steel frame design
- Actuator system with a heavy-duty motor driving the single leg
- Anti-collision function
- CSA/UL Certified
- Quick assembly design
- 4 programmable memory positions including home
- Compatible with smaller HDL laminate tops: 24x36 & 24x42 stocked in 10 finishes (24x42 is not available in Pure White or Grey) (36-42" Corner tops are available through HML in all standard finishes)
- Operated at 1" per second
- Whisper quiet <55dB
- Max weight capacity: 1 leg base 130 lbs (59kg)
- Includes 10mm adjustable glides. Optional mobile casters available for purchase (900-CASTER-M8-HD)
- 2-year warranty on electrical and mechanical components

# HEIGHT ADJUSTABLE BASES CONT.

# MANUAL Shown with **Innovations** top (sold separately) 23.75"- 29.5"

#### SKU: 900-CRANK

- Height Range: 28.75" 48.5" (excluding top)
- Available Finish: Silver (SL)
- Sturdy, 2-stage, steel frame construction
- Actuator system drives both legs via a manual hand-crank(Handcrank collapses and retracts when not in use)
- Quick assembly design
- Compatible with most rectangular HDL laminate tops: 24x42, 24x48, and 30x60 stocked in 10 finishes (24x42 is not available in Pure White or Grey)
- Operated at 1" per 2.5 hand-crank revoloutions
- Max weight capacity: 2 leg base 154 lbs (70kg)
- Includes 14.5mm adjustable glides
- 2-year warranty on mechanical components
- Compatible with modesty or desktop panels



# Innovations Modesty Panels



#### 15" MODESTY PANELS

- Multiple sizes available
- Frosted plexiglass or acoustic PET
- Choice of Black (BL) or Silver (SL) brackets

#### **Plexiglass** Finish:



(FR)

# Finish: CHARCOAL STORM GREY

**Acoustic PET** 

(ST) GREY

#### 14" LAMINATE MODESTY PANELS

- Multiple sizes available
- Black (BL), Grey (GR), or Pure White (WH) laminate finish
- Black (BL) brackets



BLACK (BL)

# Finishes:

SILVER (SL)

Laminate



See price book pages for a complete list of SKUs and details.

### **A**CCESSORIES

#### FLOOR WIRE MANAGEMENT

#### 100-WM1300

• Adjustable length (max. 51.25")

Available Finish: Black (BL), Silver (SL), or White (WH)



#### HEIGHT ADJUSTABLE LOCKING CASTER

#### 900-CASTER-M8-HD

- Kit of 2 locking caster wheels
- Compatible with Athena, Calypso, Rise, & Atlas

Available Finish: Black (BL)



#### HANGING CPU HOLDER

#### 100-2-HCPU

- Durable heavy gauge steel. Mounting hardware included.
- Fixed location install. Adjustable for different CPU widths (3.25" - 8") & Heights (15.375" - 21.75")

Available Finish: Black (BL) or White (WH)



#### ARTICULATING KEYBOARD TRAY

#### 100-AKTM-2

- Includes optional 1.75" risers to help clear height adjustable base frames
- Tilt range of  $-16^{\circ} +24^{\circ}$
- 2.2lbs (1kg) weight rating

Available Finish: Black (BL)



#### WIRE MANAGEMENT TRAY

#### 100-WM22

- Hanging mounting system allows for easy access and height adjustment
- 21.75" long

Available Finish: White (WH)




#### WIRE MANAGEMENT RACK

#### 100-WMT22-RACK

• 22.75" long

Available Finish: Grev (GR)



#### PNEUMATIC DUAL MONITOR ARM

#### 100-MA2C

- Detachable VESA plate (75x75 & 100x100)
- Each arm can support a monitor 17 32" in size and 2.2 - 22lbs in weight
- Edge-clamp or grommet mountable
- Built-in USB-A/USB-C ports

Available Finish: Black (BL)



#### ANTI-FATIGUE MAT

#### 100-2030AFM

- Easy-clean faux leather with a highdensity polyurethane core
- Non-curling bevelled edges

Available Finish: Black (BL)



For all available accessories, please see 100 Series in the price book.

## CALYPSO ACCESSORIES

#### CORNER MODULE FOOT

#### CAL-E1-2LEG-CMF

• Provides increased stability on 36" deep extended corner units. Replaces standard foot on 36" deep end.

**Available Finish:** Black (BL) or Silver (SL)



#### OPTIONAL 23" FOOT

CAL-E1-2LEG-23F

• Standard height adjustable base feet sit proud under a 24" deep top. Use optional 23" depth feet if flush install is required.

**Available Finish:** Black (BL), Silver (SL), or White (WH)



#### OPTIONAL 30MM LEVELLER

#### **CAL-E1-ELEV**

 Provides a larger adjustment range for levelling the calypso base on uneven flooring



Available Finish: Black (BL)

# • Provides extra power cable reach,

allowing the base to be setup further away from a power source

Available Finish: Black (BL)

OPTIONAL 12' POWER CORD

CAL-E1-PWR-12

# HEIGHT ADJUSTABLE SEATING

#### PLUTO WOBBLY STOOL

### **PLU-HAPU**

- · Rock, swivel, tilt or lean while sitting
- Does not require constant balancing
- Securely grips most floor surfaces including carpet, wood & tile
- Height adjustable 19-27"

Available Finish: Black (BL) Polyurethane finish

Recommended Max. Weight Capacity: 330 lbs



# HEIGHT ADJUSTABLE DESKTOP STANDS

#### HEIGHT ADJUSTABLE DESKTOP STAND

#### **100-DTHA**

- Adjustable stand rests on top ofexisting desk to easily convert traditional desk to standing desk
- Made of wood finished with a laminate coating for durability with a heavy base for stability
- Adjusts to heights between 6.5" & 16.5" with a gas strut for easy customization.

Available Finish: Black (BL)



#### 100-2-DTHA

- Heavy-duty steel & Melamine construction for maximum stability, includes anti-slip pads on base
- Squeeze lever height-adjustment design
- Worksurface weight Capacity: 13kg / 28.6 lbs
- Keyboard weight capacity: 2 kg / 4.4 lbs
- Height Range 160mm 445 mm / 6.3" 17.5"

Available Finish: Black (BL)



# INNOVATIONS LAMINATE TOPS



#### **Standard Innovations Laminate Finishes**



\*\*Not available in Pure White or Grey

### INV-2436TOP

35.5w x 23.75d x 1h

#### \*\*INV-2442TOP

41.5w x 23.75d x 1h

#### INV-2448TOP

47.25w x 23.75d x 1h

#### INV-3060TOP

59.25w x 29.5d x 1h

#### INV-3066TOP

65w x 29.5d x 1h

#### **INV-3072TOP**

71w x 29.5d x 1h

INV-2448TOP

+ ATH-F1-2LFG

+ CAL-E1-2LEG + RIS-E1-2LEG

+ 900-CRANK

INV-3060TOP

INV-3066TOP

INV-3072TOP

2442TOP

+ ATL-E1-1LEG

+ ATH-F1-2LFG + ATH-F1-2LFG + CAL-E1-2LEG

INV-2436TOP

+ ATL-E1-1LEG

INV-3060TOP

Or INV-2448TOP

+ ATH-F1-2LFG

+ 900-CRANK

INV-3072TOP INV-2436TOP, INV-2442TOP INV-2436TOP, INV-2442TOP

+ ATH-E1-3LEG + ATH-E1-3LEG + CAL-E1-3LEG + CAL-E1-3LEG

+ ATH-E1-3LEG + CAL-E1-3LEG

INV-2448TOP

INV-3066TOP

INV-2448TOP

INV-362466ECM INV-2436TOF INV-2442TOF

INV-2448TOF + ATH-E1-3LEG

INV-362472ECM INV-2436TOP, INV-2442TOP

INV-2448TOP

+ ATH-E1-3LEG + CAL-E1-3LEG + CAL-E1-3LEG

# \*\*INV-362472ECM

71w x 35.5/23.75d x 1h

\*\*INV-362466ECM

65w x 35.5/23.75d x 1h

#### **HEARTWOOD DISTRIBUTORS LTD.**

251 ADAMS RD, KELOWNA, BC T 1 800 567 3060 F 250 765 1213 www.heartwooddl.com

Contact your local dealer:



## The **IN-STOCK** Advantage

HDL is committed to maintaining stock at all times. Every effort will be made to ensure these products are available.

#### Cover:

Image shows Athena height adjustable bases, Framework panels and Innovations tops and storage. The ATH-E1-3LEG base finish is silver and the tops and storage are shown in Winter Wood.

